

# บันทึกข้อความ

หน่วยวิเทศสัมพันธ์ ขณะศึกษาศาสตร์ มช. รับที่ 1 1 ก.ค. 2567 วรา..... 10.00 ปร.

ส่วนงาน กองวิเทศสัมพันธ์ สำนักงานมหาวิทยาลัย มหาวิทยาลัยเชียงใหม่ โทร. 43668
 ที่ อว 8392 (7)/ ว 201 วันที่ 10 กรกฎาคม 2567
 เรื่อง ขอความอนุเคราะห์ประชาสัมพันธ์ทุนฟุลไบร์ทเพื่อทำการวิจัยและการสอนจำนวน 2 ประเภท ประจำปี 2568

เรียน เลขานุการส่วนงาน (คณะ วิทยาลัย สำนัก สถาบัน)

ด้วย กองวิเทศสัมพันธ์ สำนักงานมหาวิทยาลัยได้รับแจ้งจาก มูลนิธิการศึกษาไทย - อเมริกัน เพื่อ ประชาสัมพันธ์ทุนเพื่อดำเนินการวิจัยและการสอนระยะสั้น จำนวน 2 ประเภท ได้แก่ 1) Fulbright Thai Visiting Scholar Program (TVS) สำหรับอาจารย์ระดับมหาวิทยาลัยและผู้ทรงคุณวุฒิที่มีประสบการณ์ทาง วิชาการและการทำวิจัยชั้นสูง เพื่อทำการวิจัยและบรรยายทางวิชาการ ระยะเวลา 3 – 6 เดือน ณ สถาบันการศึกษาในประเทศสหรัฐอเมริกา โดยผู้สมัครขอรับทุนจะต้องมีอายุไม่เกิน 58 ปี จบการศึกษาระดับ ปริญญาเอก มีประสบการณ์ทางการสอนหรือวิจัยอย่างน้อย 10 ปีขึ้นไปในระดับมหาวิทยาลัย และสามารถ สอนหรือดำเนินการวิจัยในสถาบันการศึกษาในประเทศสหรัฐอเมริกา ตามระยะเวลาที่กำหนด โดยได้รับจดหมายตอบรับจากมหาวิทยาลัยของสหรัฐอเมริกาเรียบร้อยแล้ว 2) ทุน Fulbright Junior Scholarship Program (JRS)สำหรับนักวิจัยและนักเรียนทุนปริญญาเอกกาญจนาภิเษก เพื่อดำเนินการวิจัยระยะเวลา 6 เดือนในสถาบันการศึกษาในประเทศสหรัฐอเมริกา ผู้สมัครต้องมีสัญชาติไทย เป็นอาจารย์หรือบุคคลทั่วไปที่ กำลังศึกษาอยู่ในระดับปริญญาเอกชั้นปีที่ 2 ขึ้นไป โดยสำเร็จ Coursework แล้วและมีผลการเรียนในเกณฑ์ดี และได้รับจดหมายตอบรับจากมหาวิทยาลัยในสหรัฐอเมริการเรียบร้อยแล้ว รายะเอียดตามปรากฏในเอกสาร ดังแนบ

เพื่อให้การประชาสัมพันธ์ทุนดังกล่าวเป็นไปด้วยความเรียบร้อย กองวิเทศสัมพันธ์ขอความอนุเคราะห์ ส่วนงานของท่านในการประชาสัมพันธ์ทุนฟุลไบร์ทเพื่อทำการวิจัยและการสอนจำนวน 2 ประเภท ประจำปี 2568 แก่ผู้ที่สนใจ ทั้งนี้สามารถศึกษารายละเอียดเพิ่มเติมได้ที่ https://www.fulbrightthai.org/thaiactive-scholarship-program/2025jrs และ https://www.fulbrightthai.org/thai-active-scholarship-program/2025tvs หมดเขตการรับสมัคร 15 ตุลาคม 2567

จึงเรียนมาเพื่อโปรดประชาสัมพันธ์แก่ผู้สนใจต่อไปด้วย จะขอบคุณยิ่ง

37. (นางกัฏติมา ประสิทธิ์อยู่ศีล) ผู้อำนวยการกองวิเทศสัมพันธ์

เรียน อาจารย์ ดร.เจนจิรา อาษากิจ (ปฏิบัติการแทนคณบดี)

ด้วย มูลนิธิการศึกษาไทย - อเมริกัน (ฟุลไบรท์) ประชาสัมพันธ์ทุนระยะสั้น ประจำปี 2568 จำนวน 2 ประเภท ได้แก่

- 1) Fulbright Thai Visiting Scholar Program (TVS) สำหรับอาจารย์มหาวิทยาลัยและผู้ทรงคุณวุฒิที่มีประสบการณ์ ทางวิชาการและการทำวิจัยชั้นสูง เพื่อทำวิจัยและสอน ณ สถาบัน การศึกษาในประเทศสหรัฐอเมริกา ระยะเวลา 3 6 เดือน ผู้สมัครต้องมีอายุไม่เกิน 58 ปี คุณวุฒิ ป.เอก มีประสบการณ์สอนหรือ ทำวิจัยอย่างน้อย 10 ปีขึ้นไปในระดับมหาวิทยาลัย และสามารถสอน หรือทำวิจัยในสถาบันการศึกษาในประเทศสหรัฐอเมริกาตามระยะเวลา ที่กำหนด โดยได้รับจดหมายตอบรับจากมหาวิทยาลัยของสหรัฐอเมริกา เรียบร้อยแล้ว
- 2) Fulbright Junior Scholarship Program (JRS) สำหรับนักวิจัยและนักเรียนทุน ป.เอก กาญจนาภิเษก เพื่อทำวิจัย ระยะเวลา 6 เดือน ในสถาบันการศึกษาในประเทศสหรัฐอเมริกา ผู้สมัครต้องมีสัญชาติไทย เป็นอาจารย์หรือบุคคลทั่วไปที่กำลังศึกษาอยู่ ในระดับ ป.เอก ชั้นปีที่ 2 ขึ้นไป โดยสำเร็จ Coursework แล้ว และ มีผลการเรียนในเกณฑ์ดี และได้รับจดหมายตอบรับจากมหาวิทยาลัย ในสหรัฐอเมริกาเรียบร้อยแล้ว รายละเอียดดังแนบ

จึงเรียนมาเพื่อโปรดทราบ และเห็นควรประชาสัมพันธ์ลงในเว็บเพจของ หน่วยวิเทศสัมพันธ์ ผู้ที่สนใจสามารถศึกษาเพิ่มเติมและติดต่อได้โดยตรงที่ https://www.fulbrightthai.org/thai-active-scholarship-program/2025jrs และ https://www.fulbrightthai.org/thai-active-scholarship-program/2025tvs ทั้งนี้ ภายในวันที่ 15 ต.ค. 2567

11 n.m. 2567

| ทราบ<br>ข้อความคำสั่ง (ถ้ามี) | 🗹 ดำเนินการตามเสนอ |  |
|-------------------------------|--------------------|--|
|                               |                    |  |
|                               |                    |  |
|                               |                    |  |
|                               |                    |  |

(อาจารย์ ดร.เจนจิรา อาษากิจ) ปฏิบัติการแทนคณบดี **1 2**ก.ค. 2567



# 2025 FULBRIGHT THAI VISITING SCHOLAR PROGRAM (TVS)

The Thailand – United States Educational Foundation (Fulbright Thailand) announces its annual competition for the Fulbright awards under the Thai Visiting Scholar Program (TVS). The program offers up to three (3) grants to senior Thai national scholars in Thai universities/research institutions to lecture, pursue research or undertake special academic-related projects in the United States during the 2025 academic year for a period of 3 – 6 months. The grant period must not start before September 1, 2025, and no later than mid-February 2026.

The award includes 1) round-trip international air tickets, 2) monthly stipends, 3) professional allowance, 4) settling-in allowance, 5) excess baggage reimbursement, and 6) in-kind benefits such as ASPE health insurance, J-1 visa fee exemption, and other enrichment activities in Thailand and the U.S. An additional allowance is given for qualifying dependents who accompany the scholar for at least 80 percent of the grant period. Eligible dependents include the legal spouse and children age under 21 years old.

#### **ELIGIBILITY:**

At the time of application, an applicant must:

- 1. Be a **Thai citizen** in good health, **age not exceeding 58 at the time of application deadline**; (individuals holding U.S. immigrant visas or permanent U.S. resident cards (green cards) or dual citizenships (Thai and U.S.) **are not eligible to apply**);
- 2. Be physically present in Thailand at the time of the interview;
- 3. Have a doctorate degree in the academic background with strong knowledge of English;
- 4. Be currently working as a lecturer or researcher in any accredited Thai university/research institution with at least **10 years** (120 months at the time of submission deadline) of lecturing/research experience at the university/research institution level (excluding the period of study);
- 5. Obtain an official letter of invitation from a U.S. host institution;
- 6. Be able to take leave from their home institution or professional organization;
- 7. Preferably not have extensive experience in the United States *during the previous 3 years and* **not obtained** a U.S. J-1 Visa in the past 2 years (24 months at the submission deadline).
- Be able to fully participate in every activity organized by Fulbright Thailand, including the Preliminary Orientation and Pre-departure Orientation Program, which will be held in January and June 2025, respectively;
- 9. Be willing and able to serve as a resource person and a cultural ambassador in the United States, e.g., as a lecturer, seminar participant, consultant, or in other capacities requested by the host institution or community; and;
- 10. Be prepared to lecture and participate in academic activities related to the program undertaken upon return to Thailand.
- 11. Candidates may not have held a Fulbright grant for lecturing or research in the U.S. within the past 5 years;
- 12. Those who work for the U.S. Embassy and related agencies, please consult Fulbright Thailand before applying.

#### **APPLICATION:**

Applicants must complete and submit an **online application** within a deadline with the following **required documents** in the English language and PDF format:

- 1. **Research proposal in any field** except the clinical practices (not exceeding 5 pages typed, font no. 10-12 Ariel or Tahoma, preferably)
- 2. Biographic essay (not exceeding 2 pages typed, font no. 10-12 Ariel or Tahoma, preferably)
- 3. Resume/CV
- 4. Copy of a valid passport or national identification card
- 5. **Copy of Transcripts:** Bachelor's, Master's, and Doctoral.
- 6. Official letter of invitation from the host institution with a specific period of research\*
- **7. 3 letters of recommendation** (submitted online by recommenders once applicants fill in recommenders' names and contact information on the online application)

Please note that the TVS online application website and instructions can be found at <a href="https://www.fulbrightthai.org/thai-active-scholarship-program/2025tvs">https://www.fulbrightthai.org/thai-active-scholarship-program/2025tvs</a>. Fulbright Thailand accepts only online applications.

#### **TENTATIVE SCHEDULE:**

October 15, 2024, at Deadline for online submission of completed application forms and

11:59 PM supporting documents. Shortlisted applicants will be notified of the

interview.

**November 2024** Interview by the Binational Selection Committee

**Late December 2024** Selected candidates to be notified of the interview results

**Late March 2025** Successful candidates will be notified of the completed recruiting results

approved by the ECA and proceed to the next steps

Early June 2025 Pre-departure Orientation Program and Reception

**September 2025 –** Departure of scholars

mid-February 2026

#### **PLEASE BE ADVISED THAT:**

- The grant period is subject to change in any circumstances, such as global pandemics or other global emergency matters. All decisions will be made by the U.S. Bureau of Educational and Cultural Affairs (ECA).
- Fulbright grantees will apply for a J-1 Visa to participate in the Fulbright Program. The process will be administered and facilitated by Fulbright Thailand.
- Failure to meet any of the requirements makes an applicant ineligible
- Plagiarism is NOT acceptable. Applicants are responsible for plagiarism checks with a reliable plagiarism checker before submitting their essay and project proposal. Those who are found plagiarized will be automatically disqualified. The decision made by Fulbright Thailand is considered final. Please refer to our Plagiarism Policy\*.

It is solely the applicant's responsibility to strictly follow the instructions.

Please read the announcement and guidelines carefully before completing your online application.

For more information, please contact tusef@fulbrightthai.org or call 02-2850581 to 2 ext. 104.



# 2025 FULBRIGHT JUNIOR RESEARCH SCHOLARSHIP PROGRAM (JRS)

The Thailand - U.S. Educational Foundation (Fulbright Thailand), in cooperation with the **National Research Council of Thailand (NRCT)**, is pleased to announce the **Fulbright Junior Research Scholarship Program (JRS)** for Thai doctoral students to gain research experience in the United States *as part of their doctoral dissertation requirements*. The grant period must not start before September 1, 2025, and no later than mid-February 2026.

The program offers up to **five (5) grants** under two categories; **two (2)** for general Thai doctoral students to conduct research for six (6) months and **three (3)** for Thai doctoral students under the **Royal Golden Jubilee (RGJ)** or the **Research and Researchers for Industries (RRI) Programs** to conduct research six (6) to twelve (12) months.

For **the general doctoral student grants**, the awards are sponsored by Fulbright Thailand, including 1) round-trip international air tickets, 2) monthly stipends, 3) in-transit allowance, and 4) in-kind benefits such as ASPE health insurance, J-1 visa fee exemption, and other enrichment activities in Thailand and the U.S.

For **the RGJ and RRI doctoral student grants**, the awards are sponsored by the Fulbright - NRCT partnership. Funding support will be mainly provided by the National Research Council of Thailand (NRCT) not exceeding twelve (12) months, with additional funds from Fulbright Thailand for a period not exceeding six (6) months, and the in-kind benefits such as ASPE health insurance, J-1 visa fee exemption, and other enrichment activities in Thailand and the U.S.

Grantees under the JRS Program must start the grant under the **DS-2019** issued by **the Institute of International Education (IIE)**.

#### **ELIGIBILITY:**

At the time of application, an applicant must:

- 1) Be **physically present in Thailand** at the time of the interview and orientation.
- 2) Be **a Thai citizen** in good health (individuals holding U.S. immigrant visas or permanent U.S. resident cards/green cards, or dual citizenships (Thai and U.S.) are **not eligible** to apply).
- 3) Be a doctoral student in a Thai university or a doctoral student under the RGJ or RRI Programs.
- 4) Have completed your coursework and passed the qualifying exam.
- 5) Demonstrate strong academic performance at the graduate level.
- 6) Have an appropriate background to undertake the proposal you have outlined.
- 7) Have the concurrence of the university doctoral program in which you enrolled.
- 8) Have one of the following valid English official score reports:
  - a. iBT TOEFL score of 71;
  - b. ITP TOEFL score of 525;
  - c. CU-TEP test score of 75.
- 9) Obtain an official letter of invitation from a U.S. host institution/advisor who will supervise the research.
- 10) Be able to take leave from the home institution or professional organization.
- 11) Preferably not have had extensive experience in the United States during the previous five (5) years and not obtained a U.S. J-1 Visa in the past 2 years (24 months at the time of submission deadline).
- 12) Be able to fully participate in every activity organized by Fulbright Thailand, including the Preliminary Orientation and Pre-departure Orientation Program, held in January and June, respectively.
- 13) Those who work for the U.S. Embassy and related agencies, please consult Fulbright Thailand before applying.

#### **APPLICATION:**

Applicants must complete and submit an **online application** within a deadline with the following **required documents** in the English language and PDF format:

- 1. **Research proposal** in any field, except the clinical practices (not exceeding 5 pages typed, font no. 10-12 Ariel or Tahoma, preferably)
- 2. Biographic essay (not exceeding 2 pages typed, font no. 10-12 Ariel or Tahoma, preferably)
- 3. Resume/CV
- 4. Copy of a valid passport or national identification card
- 5. **Copy of official transcripts:** Bachelor's, Master's, and Doctoral.
- 6. Official letter of invitation from the host institution with a specific period of research\*
- **7. 3 letters of recommendation** (submitted online by recommenders once applicants fill in recommenders' names and contact information on the online application)
- 8. Copy of valid and official English proficiency test score report (TOEFL iBT, ITP, or CU-TEP)

Please note that the JRS online application website and instructions can be found at <a href="https://www.fulbrightthai.org/thai-active-scholarship-program/2025jrs">https://www.fulbrightthai.org/thai-active-scholarship-program/2025jrs</a>
Fulbright Thailand accepts only online applications.

#### **TENTATIVE SCHEDULE:**

October 15, 2024, Deadline for online submission of completed application form and supporting documents. Shortlisted applicants will be notified of the

interview.

**November, 2024** Interview by the Binational Selection Committee

**Late December 2024** Selected candidates will be notified of the interview results.

**Late March 2025** Successful candidates will be notified of the complete recruiting results

approved by the ECA and proceed to the next steps.

**Early June 2025** Pre-departure Orientation Program and Reception

September 2025 – mid-February 2026 Departure of scholars

#### **PLEASE BE ADVISED THAT:**

- The grant period is subject to change in any circumstances, such as global pandemics or other global emergency matters. All decisions will be made by the U.S. Bureau of Educational and Cultural Affairs (ECA).
- Fulbright grantees will apply for a J-1 VISA to participate in the Fulbright Program. The process will be administered and facilitated by Fulbright Thailand.
- Failure to meet any of the requirements makes an applicant ineligible.
- Plagiarism is NOT acceptable. Applicants are responsible for plagiarism checks with a reliable plagiarism checker before submitting their essay and project proposal. Those who are found plagiarized will be automatically disqualified. The decision made by Fulbright Thailand is considered final. Please refer to our Plagiarism Policy\*.

<u>It is solely the applicant's responsibility to strictly follow the instructions.</u>

Please read the announcement and guidelines carefully before completing your online application.

For more information, please contact TUSEF@fulbrightthai.org or call 02-2850581 to 2 ext. 104.

## **FULBRIGHT VISITING SCHOLAR PROGRAM**

# Instructions for Completing the 2025-2026 Fulbright Visiting Scholar Program Application

# Application: https://apply.iie.org/fvsp2025

Read all instructions carefully before completing the application.

Applicants may only apply for one award per application cycle.

### Contents

| General Information                    | 2  |
|--|----|
| Creating Your Online Account           | 3  |
| Managing Your Application              | 2  |
| Preliminary Questions and Data Privacy |    |
| Country Information                    |    |
| Personal Information                   |    |
| Contact Information                    |    |
| Academic & Professional Information    | 10 |
| Language Skills                        | 16 |
| Plagiarism Agreement                   | 17 |
| Project Proposal                       | 18 |
| Grant and Travel Plans                 | 20 |
| Additional Information                 | 21 |
| Recommendations                        | 22 |
| Signature                              | 23 |
| Review                                 | 25 |

# **General Information**

The application is supported by all modern browsers. We highly recommend that you use a current version of <u>Google Chrome</u>, which supports Windows, Mac, and Linux platforms.

Prior to starting an application, please complete the following steps:

#### Step 1: Learn requirements for submitting an application

Before you begin an application, contact the Fulbright Program Office in the country from which you are applying. Deadline dates and application requirements for a Fulbright grant will vary from country to country. You must make sure you are eligible to apply. Additional information and a list of participating countries can be found here: Fulbright Visiting Scholar Program | Exchange Programs (state.gov).

#### Step 2: Record user name and password in a safe place

Your email address is your user name. When you create an account for this online application, record your password in a secure place. You can log in and out of the application as frequently as you like using your user name and password. If necessary, you can reset your password by clicking the "Forgot Your Password" link on the log-in page.

#### **Step 3: Complete the application**

You do not need to complete this application at one time. You can re-enter at any time to edit your application. However, once you SUBMIT your application, you CANNOT make changes to it.

To complete your application correctly, please answer all questions completely and carefully. Review these additional tips:

- Use upper and lower-case letters (e.g. John Smith). Avoid using all capital letters (e.g. JOHN SMITH). Do not use special characters, such as accent marks.
- You can copy and paste information into all text boxes.
- Limit your responses to the space provided in all text boxes.
- Prepare required documents and save them in PDF format. It is highly recommended that to
  preserve any formatting and special characters in your documents, you upload them in PDF
  format.
- Some questions are "required." They are marked with an asterisk (\*). You will not be able to submit your application until all required items are complete.

#### Step 4: Submit the application

Once you have entered all required information, including recommenders, review your application for errors. If all information is correct, submit your application. Once you submit you CANNOT make changes to your application.

Updated 12/15/2022 Page 2 of 24

# **Creating Your Online Account**

- 1. To start, click *Create an account*.
- 2. Enter your email address, first name, last name, and select your date of birth (Month-Date-Year) from the drop-down menus. Your name must be entered exactly the way it appears (or will appear) on your passport.



**Note**: Use an email address that you will be able to access for at least two years after submitting your application. This is the email address you will use to log in to your application account. We recommend you do NOT use a work email address if you will not have access to it during your grant in the U.S.

- 3. Click Continue. You will receive an email from <a href="mapply@ie.org">apply@ie.org</a> confirming that you have started the application. The email will include a temporary PIN. Follow the instructions in the email to activate your account using the temporary PIN.
- 4. You will be prompted to enter your pin and then create a password to complete login.



Updated 12/15/2022 Page 3 of 24

| To protect the security of | your account, please specif | fy a new password. The p | assword must meet complexity requiremen |
|----------------------------|-----------------------------|--------------------------|---|
| New Password               |                             | ×                        | At least one letter                     |
| N                          | _                           | ×                        | At least one capital letter             |
| New Password (again)       |                             | ×                        | At least one number                     |
|                            |                             | ×                        | Be at least 12 characters               |
|                            |                             | ×                        | New passwords must match                |
|                            |                             | ×                        | Be at least 12 characters               |

5. Returning users: Click *Log in* and enter your email address and password. If you do not remember your password, click *Forgot your password?* and follow the resulting instructions.

# **Managing Your Application**

#### **EDITING YOUR APPLICATION PRIOR TO SUBMISSION**

- 1. You may log in at any time to review and edit your application form, upload documents, and enter recommender information.
- 2. Remember to save your application after completing each page by pressing the *Continue* button at the bottom of each page.

**Note:** The application will automatically log you out after 60 minutes of inactivity, so it is best to save your application frequently.

#### **REVIEWING YOUR APPLICATION AFTER SUBMISSION**

- 1. After you SUBMIT your application, you CANNOT make any changes.
- 2. You may continue to log in to your account to view the information you have submitted, save a PDF of your application form, and manage your recommenders.
- 3. You can manage your recommenders by clicking on the *Recommendations* section of the online application.

#### LETTERS OF RECOMMENDATION

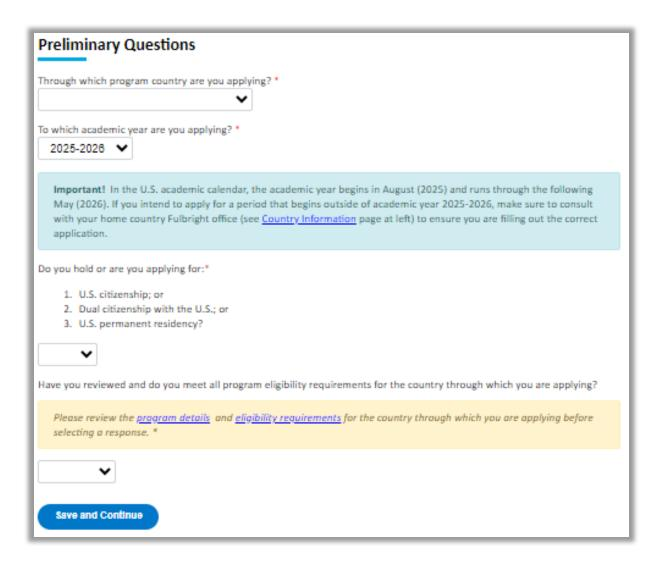
Letters of recommendation will be submitted directly to Fulbright by the recommenders you registered via your application.

- 1. Letters of recommendation and language evaluations may be submitted before or after you submit the application.
- 2. If your recommender is unavailable, you will have the option to exclude the recommender and add an alternative after you submit the application.

Updated 12/15/2022 Page **4** of **24** 

# **Preliminary Questions and Data Privacy**

These questions address essential program eligibility, share data privacy policy, and requests consent. All questions are required.



1. Select the country through which you are applying for the Fulbright grant from the dropdown menu.

#### Please select Thailand.

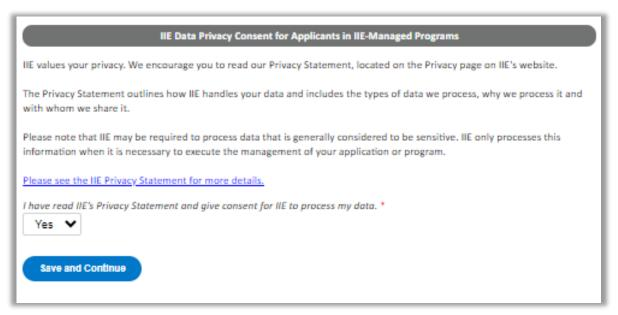
2. Select the appropriate program year from the dropdown menu.

#### Please select 2025-2026.

3. U.S. Citizenship, Dual Citizenship with the U.S. or Permanent Residency: select 'yes' or 'no' to indicate your response.

Updated 12/15/2022 Page **5** of **24** 

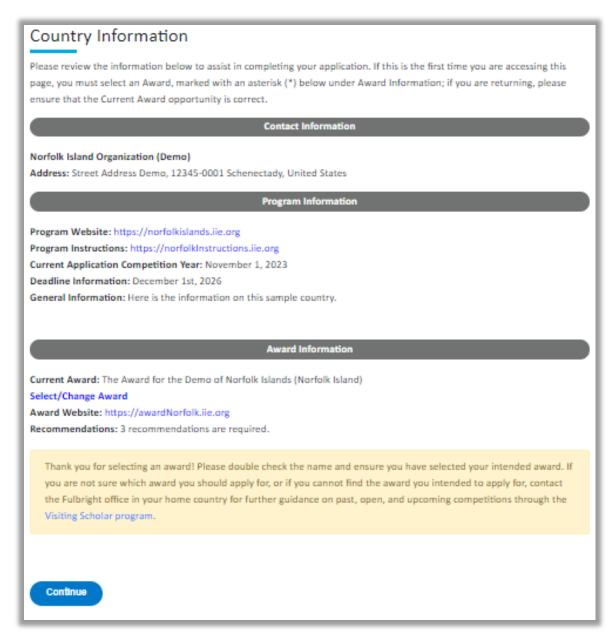
- Applicants cannot be U.S. citizens or permanent residents of the U.S. to participate in the Fulbright Visiting Scholar Program.
- 4. Select 'yes', 'no', or 'unsure' to indicate if you are aware and meet all program eligibility requirements.
  - Please review the program eligibility requirements for the country through which you are applying before proceeding.



- 1. Carefully review the Data Privacy information. If prompted, indicate your acceptance of data privacy terms by selecting 'yes' or 'no'.
- 2. Click *Continue* to proceed to the next section

Updated 12/15/2022 Page **6** of **24** 

# **Country Information**



- 1. Review all information in this section!
- 2. Note any country-specific and award-specific instructions for completing the rest of the application, including:
  - a. Country website
  - b. Deadline information
  - c. Open application cycle

Updated 12/15/2022 Page **7** of **24** 

- d. Additional required materials
- e. Country-specific Fulbright Policies

If prompted, you must select an Award (see highlighted above) before proceeding.

3. Click *Continue* to proceed to the next section.

# **Personal Information**

Enter all required biographical information. Please review country-specific guidance (provided in the Country Information section of the application) to determine whether you must provide additional information.

- 1. **Name:** Enter your name exactly as it appears on your passport. Only enter a preferred name if it is DIFFERENT than your legal name (e.g. Alex instead of Alexander).
- 2. **Name on Previous Records:** If your name is recorded differently on any previous records, list it in the Name on Previous Records section (e.g. maiden name).
- 3. **Biographical Information:** The birthdate that you used to create your account will automatically appear. Enter your city of birth, country of birth, sex (as it appears or will appear on your passport or travel document), preferred gender identity, marital status, and number of dependents.
- 4. **Citizenship Information:** Select your country of citizenship and country of residence from the dropdown menus provided.
  - a. If applicable, enter your national identification number and any additional countries in which you hold citizenship.
  - b. To select multiple countries, hold down the CTRL (PC) or Command (Mac) button when selecting options.
- 5. Click *Continue* to save your responses and advance to the next section.

Updated 12/15/2022 Page 8 of 24

# **Contact Information**

Enter all required contact information. Please review country-specific guidance to determine whether you must provide additional information

- 1. **Address:** Select the country where you live from the dropdown list first when entering your permanent address (i.e. physical address where you live).
  - a. Based on your country selection, the subsequent fields will change to match the address format of that country.
  - b. Complete the remaining address fields. Do not use accents or special characters.
  - c. Select 'yes' or 'no' to indicate if your current mailing address (i.e. the address where you receive mail) is the same as the permanent address you entered above. *They do not have to be the same*.
    - -If you answer 'no,' then a second address section will appear where you may enter your mailing address information.
    - -If you answer 'yes' to this question, proceed immediately to the next section.
- 2. **Telephone Numbers**: Enter your contact phone numbers as appropriate. Include the country code. If the field turns red, please review the numbers that you have entered to look for any errors. To find the correct country code, click on the blue 'country code' link
- 3. Email: The email address used to create your account will appear in the primary email address field and will not be editable. You may provide an Alternate/Secondary Email that can be used to contact you if Fulbright Program officers cannot reach you via your primary email address. Note: All system-generated emails will continue to go to your primary email address.
- 4. **Emergency Contact Information**: Entering emergency contact information is not required unless directed by the country-specific instructions. If you would like to provide emergency contacts in your home country, please enter the appropriate information. The individuals you list may be contacted in the event of an emergency while you are participating in grant activities, including any required travel for interviews in your home country. You may also enter emergency contact information for individuals in the United States.
  - a. When entering the address, choose the country that corresponds to your emergency contacts' address first and the following fields will update to match the address format of the selected country.
- 5. Click *Continue* to save your responses and advance to the next section

Updated 12/15/2022 Page **9** of **24** 

## **Academic & Professional Information**

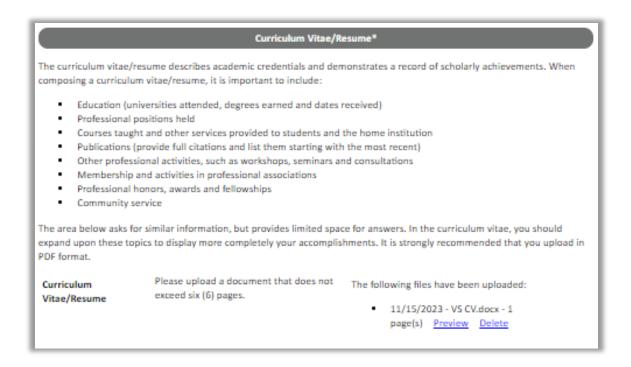
This section collects information about your academic and professional background, including your curriculum vitae/resumé, academic degrees, professional experience, organizational memberships, letter of support from home institution, experience abroad, and previous Fulbright grants, if applicable.

Prepare and upload documents in PDF format as required (\*). Note any page limits and ensure your documents do not exceed page limits.

1. Curriculum Vitae/Resume: Upload your curriculum vitae/resumé in PDF format that does not exceed six (6) pages.

**Note:** If your file exceeds 6 pages, an error message will appear on the Review page and will prevent submission of your application.

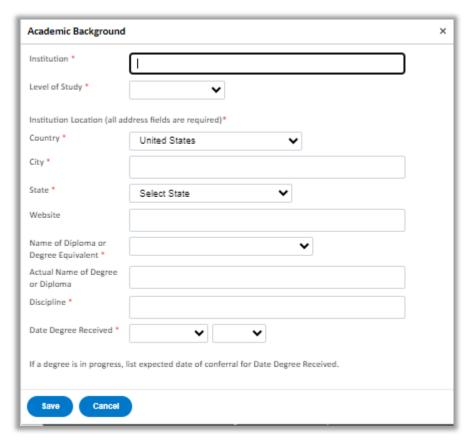
- a. Click Browse
- b. Locate and select the file that you previously saved to your computer
- c. Click Open
- d. Click Upload to complete the file upload



**Academic Background**: List all post-secondary educational institutions from which you have received a degree or academic credential in reverse chronological order. You MUST include any education institutions you are currently attending (even if you have not yet completed your educational program) and estimated date of graduation/completion.

Updated 6/11/2024 Page **10** of **24** 

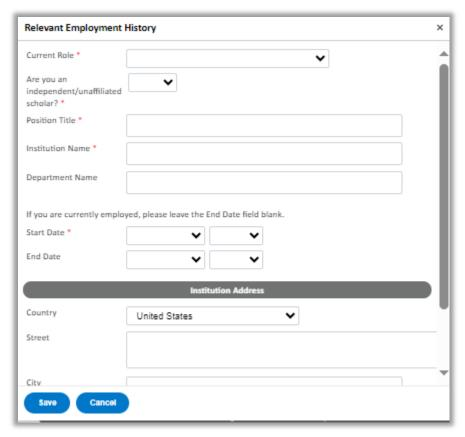
- d. Click Add New Academic Background
- e. Type in the name of the institution
- f. Choose the level of study (graduate or undergraduate) from the dropdown menu
- g. Select the country where the institution is located from the dropdown menu
- h. Enter the appropriate city and region/state
- i. Provide the website of the institution (optional)
- j. Select the U.S. equivalent of the degree or diploma earned (e.g., BA bachelor's degree)
- k. If relevant, provide the actual name of the degree or diploma (e.g., license)
- I. Enter the discipline in which this degree or diploma was earned
- m. Select the month and year of the date this degree was received (Month Year format) from the drop-down menu
- n. If a degree is in progress, list expected date of conferral for Date Degree Received.
- o. Click Save.



- 2. To add additional entries for post-secondary educational institutions, click *Add Academic Background* and follow the bulleted instructions above.
- 3. **Relevant Employment History**: List your current professional affiliation or employer by clicking *Add Professional Profile*

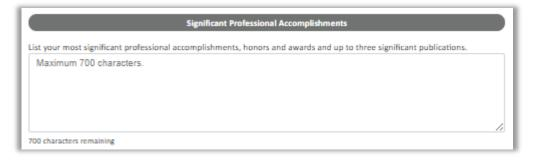
Updated 6/11/2024 Page **11** of **24** 

- a. Choose the role which most closely corresponds to your current role from the dropdown menu
- b. If you are an independent/unaffiliated scholar, check the box underneath the Current Role field. The Institution Name and Department Name fields will disappear after the box is checked
- c. Enter your current position title (e.g. Professor, Assistant Professor, etc.)
- d. Enter the name of the institution and, if relevant, the department where you are currently employed
- e. Enter the start and end dates for the position you entered (Month-Year format). If you are currently employed in this role, leave the End Date fields blank.
- f. Select the country where your current place of employment is located from the dropdown menu. Enter in the street address, city, state/region, and post code as applicable
- g. Click Save

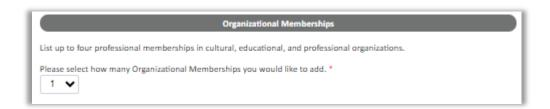


- 4. If you have more than one current position or to add previous employment, click *Add Professional Profile* and follow the instructions above.
- 5. List your most significant professional accomplishments, honors and awards, and up to three significant publications in the text box.

Updated 6/11/2024 Page **12** of **24** 



- a. List no more than five accomplishments, honors, or awards
- b. Separate each entry with a semicolon (;)
- c. 700-character limit
- 6. **Organizational Memberships**: List up to four professional memberships in cultural, educational, and professional organizations.
  - a. Select the number of Organizational Memberships you'd like to add (up to 4)
  - b. Enter the name of the organization
  - c. If you held an elective office in the organization, enter the name of your role (e.g., Treasurer)
  - d. Enter the start and end dates (Month-Year format) that correspond with your membership in this organization.
    - If you are still an active member, leave the End Date blank. e. Click *Save*

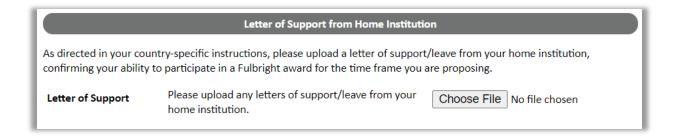


7. **Letter of Support from Home Institution**: If required by your country-specific instructions, upload a PDF file of your letter of support/confirmation of leave from your home institution, confirming your ability to participate in a Fulbright award.

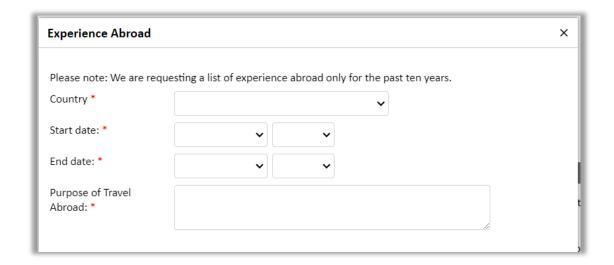
Please skip this section (8).

- a. Click Choose File
- b. Locate and select the file that you previously saved to your computer
- c. Click Open

Updated 6/11/2024 Page **13** of **24** 



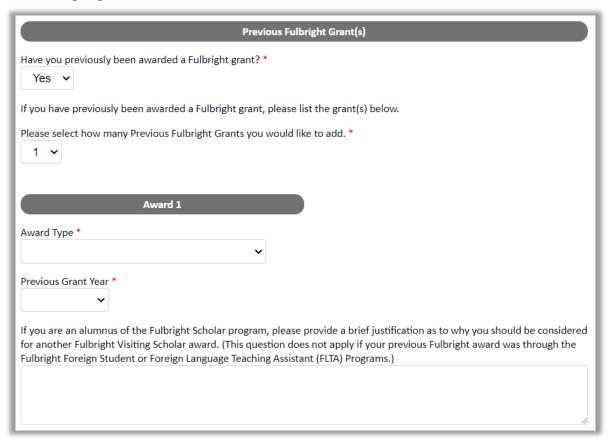
- 8. **Experience Abroad**: List any professional travel and/or residence abroad that exceeds three (3) months, including any stays in the United States, during the last six years.
  - a. Click Add New Experience Abroad
  - b. Select the country in which you spent your professional travel and/or residence abroad from the dropdown menu provided
  - c. Select the start and end dates (Month-Year format) of you travel/residency
  - d. Enter the purpose of your travel abroad
  - e. Click Save



- f. If you have more than one trip abroad to enter, click *Add New Experience Abroad* again, and follow the bulleted instructions until all entries have been saved.
- 9. Select 'yes' or 'no' to indicate if you have previously entered the United States on a J-1 or J-2 visa
  - If 'yes', you are required to select the J category of sponsorship from the list and upload a copy of your previous DS-2019. If you have participated in a J-1 or J-2 visa exchange program in the Professor or Research Scholar categories, please check with your Fulbright Office to confirm you are eligible to apply for the program at this time.
- 10. Select 'yes' or 'no' to indicate if you have previously been awarded a Fulbright grant.

Updated 6/11/2024 Page **14** of **24** 

- If 'yes', indicate the number of prior Fulbright awards you have received (up to four). Then,
- a. Select the Fulbright award type from the dropdown menu provided (e.g., Fulbright FLTA, Fulbright Foreign Student, etc.)
- b. If you select "Other (please specify)", enter in the name of the Fulbright grant that you received in the "Other, please specify" field
- c. Select the academic year that corresponds to the year in which you received the Fulbright grant.

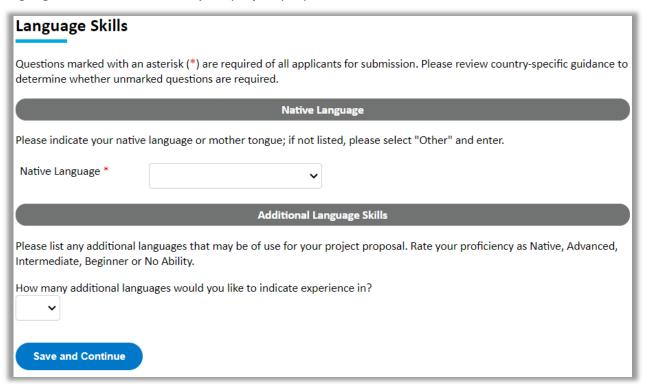


- 11. If you are applying for another Fulbright Scholar Opportunity, please provide justification as to why you should be considered for another award in the text box.
- 12. Click *Continue* to save your responses and advance to the next section

Updated 6/11/2024 Page **15** of **24** 

# **Language Skills**

This section collects information about your native language, English language skills, and any additional languages that are relevant to your project proposal.



- 1. Native Language: Select your native language from the dropdown menu provided.
- 2. **English Language Proficiency**: If your native language is not English, a section collecting your English language proficiency will appear.
  - Rate your English language proficiency in Reading, Writing, and Speaking. Select Native, Advanced, Intermediate, Beginner or No Ability from the dropdown menus as appropriate.
- 3. **Additional Language Skills:** Select the number of additional languages that you would like to include that may be of use for your project or study plans.
  - Select the language you are reporting from the dropdown menu and rate your proficiency in Reading, Writing, and Speaking. Select Native, Advanced, Intermediate, Beginner or No Ability from the dropdown menus as appropriate.

Click "Continue" to save and move to the next section.

Updated 6/11/2024 Page **16** of **24** 

# **Plagiarism Agreement**

1. Carefully review the Plagiarism Agreement and indicate your acceptance of the terms by selecting 'Yes' or 'No'.

Plagiarism in any part of your application will result in your disqualification from participating in the Fulbright Visiting Scholar Program.

Plagiarism will be understood to include any of the following:

Presenting wording, statistics or concepts as your own which should be attributed to someone else or to publications (online or offline). This includes, but is not limited to:

- Copying the exact wording of a written source (with or without citation)
- Presenting material with alterations in wording (with or without citation)
- Paraphrasing the content of a source without citation

It is expected that your responses to all questions in the following application will be your own work and writing, with clear citation of secondary sources if describing academic work and the writing of others (including one's own previously published work). Any sources used in the construction of your responses must be clearly cited.

2. Click *Continue* to save your responses and advance to the next section.

Updated 6/11/2024 Page **17** of **24** 

# **Project Proposal**

This section collects information about your proposed project. Please carefully review country-specific guidance to determine if you must submit any additional documentation.

- 1. Select the category of grant for which you are applying.
  - a. If you select Research, you must upload a Bibliography
  - b. If you select Teaching/Research, you must upload a Bibliography and Course Syllabus
  - c. If you select Teaching, you must upload a Course Syllabus
- 2. **Project Statement:** Enter your Project Title in the Project Title field. The project title must be in English. Make sure it is written in AP style: no abbreviations, not all caps; all words of four or more letters should be capitalized, no Oxford commas.
- 3. **Brief Summary of Project Proposal**: Enter a summary of your Project Proposal in the text box (maximum of 700 characters)
- 4. Project Statement Uploader: Upload a detailed project statement of three (3) to five (5) pages in PDF format (Please upload your Research Proposal here)
  - a. Click Choose File
  - b. Locate and select the file that you previously saved to your computer
  - c. Click Open
- 5. **Bibliography**: If you selected Research or Teaching/Research category of grant, you will be prompted and required to upload a Bibliography of one (1) to three (3) pages of references relevant to the proposed research in PDF format following the instructions above.
- 6. **Course Syllabi**: If you selected Teaching/Research or Teaching category of grant, you will be prompted and required to upload Course Syllabi of up to ten (10) pages for courses you either propose to teach or have taught in PDF format following the instructions above.

#### 7. Academic Discipline:

Select the most appropriate major academic discipline for your project from the dropdown menu.

- a. Select the most appropriate primary specialization from the dropdown menu.
- b. Enter a brief description of the area of the field in which you plan to specialize/conduct research in the United States in the text box.
  - Some fields (for example, Arts) will ask you if you'd like to upload portfolio materials as part of your application. Select 'yes' or 'no'
  - If you select 'yes,' you will be directed to upload your materials on the next page.

Updated 6/11/2024 Page **18** of **24** 

Please follow the upload instructions listed.

#### 8. Intended Grant Period:

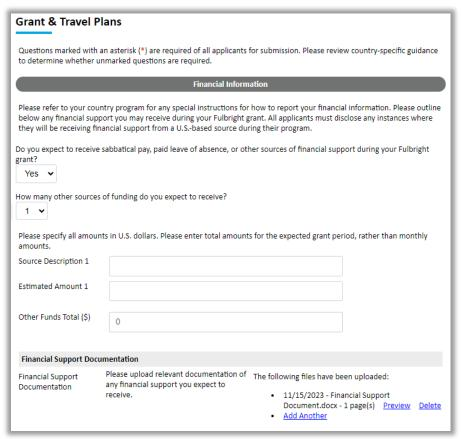
- a. Select your proposed grant length (in months) from the dropdown menu
- b. Enter your proposed grant start and end dates (Month-Day-Year format)
- 9. **Host Institutional Affiliation**: Visiting Scholars are strongly encouraged to propose to work with no more than one host institution while the United States. This is to ensure that program participants have sufficient time to develop ties to their host institutions and communities, an integral part of the cultural and academic exchange component of Fulbright. Indicate whether you have already made affiliation arrangements with a U.S. Host Institution by selecting 'yes' or 'no'
  - a. If 'yes', enter a primary, and, if applicable, a secondary (backup) host institution.
    - a. Enter Institution Name
    - Enter Name and Contact Information of the person at the Institution who will be your primary contact
    - c. Enter the address of the Institution
    - d. Indicate whether you have received a letter of invitation
    - e. Upload the Letter of Invitation (if available) by clicking *Choose File,* locate and select the file from your computer, click *Open*
    - f. Note: Letters of Invitation should be typed on institutional letterhead and signed. The letter should also contain the proposed grant dates and include day, month, and year for both start and end dates. Please see here a checklist of Letter of Invitation components.
  - b. If 'no', and you are not required to arrange an affiliation before applying, list up to 3 host institution preferences in order of priority
    - a. Enter Institution Name
    - b. Enter Name and Contact Information of the person at the Institution who you have communicated with previously, OR the main contact for the department that you are interested in joining
    - c. Enter the address of the Institution
    - d. If you are in contact with the Institution, enter the date (Month-Day-Year form) of your initial contact
    - e. Enter a reason for the suggested affiliation
- 10. **Alternate Awards:** If the country you are applying through allows you to opt in to consideration for other awards offered through their country (refer to the Country Information Page for information), select "yes" and indicate those award names in the box provided.
- 11. Click *Continue* to save your responses and advance to the next section

Updated 6/11/2024 Page **19** of **24** 

## **Grant and Travel Plans**

This section gathers information on your personal finances, additional grants you may have applied to/received, passport, and accompanying dependents. Please note that these sections may not be required if you are from certain countries. Review country-specific information before completing.

- 1. **Financial Information**: Select 'yes' or 'no' to indicate if you have other sources of financial support during your Fulbright grant
  - a. If 'yes', select the number of other sources of funding you expect to receive
    - a. Enter Source Description (e.g., NSF grant)
    - b. Estimated Amount (in U.S. dollars)
    - c. The Other Funds Total field will automatically update based on the amounts provided above
    - d. Financial Support Documentation: Once you enter a number for additional sources of funding expected, upload supporting documentation by selecting *Choose file*, select the relevant file and click *Open*.



Updated 6/11/2024 Page **20** of **24** 

b. **Additional Grants**: Indicate if you are planning to apply for other sources of funding to supplement the Fulbright grant award in the text box (1000-character limit). Include the duration and amount for all funding.

# Indicate if you are planning to apply for, or have applied for and/or received, other sources of funding such as a fellowship, assistantship, or other educational grant or loan from another organization, government or educational institution. Include funding title, source, period of funding, and amount of funding for which you are applying, and if/how this project relates to Fulbright project. If additional funding is received after Fulbright application is submitted, please update Fulbright administration in your home country. Include source and amount of funding for which you are applying. Maximum 1000 characters.

- 1. **Passport/Travel Document**: If required by your country-specific instructions, upload a copy of your passport or travel document by selecting *Choose File*. Please upload your passport here.
- 2. **Accompanying Dependents**: If you wish to bring dependents and it is allowed by your country-specific program, select the number of dependents you intend to have accompany you in the U.S. (select 0 if you do not have dependents or your dependents will not accompany you the U.S.) This is available for the Fulbright Thai Visiting Scholar Program (TVS) only.
  - a. If you select 1 or more, you will be prompted to enter required information for each dependent, including relationship to you, name, date of birth, sex, country of citizenship, previously held U.S. J-1 or J-2 visa, and intended length of stay in the U.S. It is required to provide a separate email address for any accompanying spouse.
- 3. Click *Continue* to save your responses and advance to the next section.

# **Additional Information**

1. **Additional Documentation**: Use this section to upload any required additional documentation per your country-specific guidance.

For the TVS application, please upload 1) Biographic Essay and 2) Official Transcripts: Bachelor's, Master's, and Doctoral here.

For the JRS/JRS-NRCT application, please upload 1) Biographic Essay, 2) Official Transcripts: Bachelor's, Master's, and Doctoral here, and 3) a Valid English proficiency test score report here (TOEFL iBT, ITP, or CU-TEP).

- 2. **Outreach Survey**: Complete the Outreach Survey.
- 3. Click *Continue* to save your responses and advance to the next section

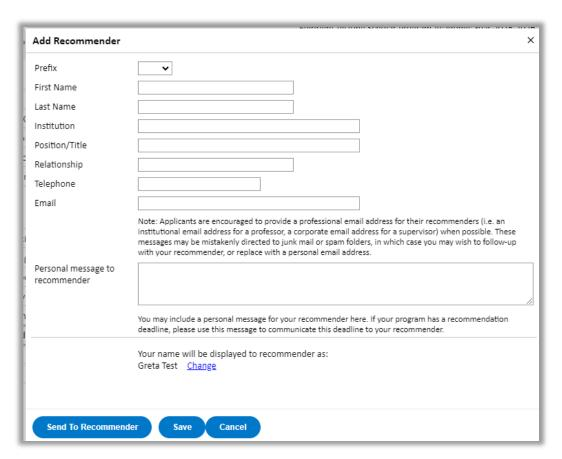
Updated 6/11/2024 Page **21** of **24** 

## Recommendations

Use this section to register your recommenders. Refer to your country-specific instructions for details on the required number of recommenders.

Once you register your recommenders, they will receive an automatic email with instructions on completing the online recommendation form. You can track the status of recommendations, send reminders, and add/delete recommenders through this system before **and** after submission of your application.

- 1. Click Add Recommender
- 2. Complete all fields in the pop-up form:



- 3. Click Send to Recommender to generate automatic email to recommender
- 4. Click Continue to save your responses and advance to the next section
- 5. Once sent, you will have the option to Edit Recommender information if they have not yet started progress on their response and Save, Send Reminders, and Exclude if you wish to remove the recommender and replace with another individual.

Updated 6/11/2024 Page 22 of 24

# **Signature**

Certify that the information you provided in the application is true and complete by typing your full legal name in the Signature Box:

| Signature  |
|--|
| By my signature,   |
| <ul> <li>I certify that the information given in this application is true, correct, and complete to the best of my knowledge.</li> <li>I understand that any misrepresentation or omission of information may be cause for disqualification.</li> <li>I understand that my application and supporting documentation will be reviewed by representatives in various offices, including the Fulbright Program Office through which I applied and its designated administrative agency, the Bureau of Educational and Cultural Affairs/U.S. Department of State, and the Fulbright Foreign Scholarship Board.</li> <li>I understand that I am not entitled to hold, nor do I hold, U.S. citizenship or permanent residence.</li> <li>I understand that formal award of a grant is dependent upon my affiliation to an eligible U.S. institution and my eligibility for a visa to the United States.</li> <li>Upon completion of an authorized stay in the United States under the Fulbright Visiting Scholar Program, I agree to return to my home country for two (2) years to fulfill my home residency requirement.</li> </ul> |
| In place of your signature, please type your full legal name:  |
| Date Signed: November 15, 2023   |
| Continue   |

Click Confirm to continue to the next page.

# **Review**

The application will review the responses entered and will display any incomplete questions and required attachments that are missing.

- If no errors appear, then your application is ready for submission.
- If any errors appear, correct or complete these sections and return to the Review section to determine if your application is ready for submission.

REVIEW ALL RESPONSES. CLICK SUBMIT APPLICATION.

You will be able to download a PDF of your complete application following submission.

Updated 6/11/2024 Page 23 of 24